Version 2.1

### **Provisional Primary Performance Summary 2022**

# **Our Lady and St Joseph Catholic Primary School**

This report has been provided to give an initial performance analysis of EYFSP and Year 1 Phonics Screening Check following the two year gap in assessments. Further versions of the data booklet, including published comparative data from the DfE (finalised London and national averages), will be produced and sent in line with the schedule below

Version 1: June	School / Hackney data	National data	
KS1	Final	Partial estimates	
KS2	Provisional	Provisional and estimates	

Version 2: 26 September	School / Hackney data	National data	
EYFSP	Final	Partial estimates	
Phonics	Final	Partial estimates	

Version 3: 7 October	School / Hackney data	National data	
EYFSP	Final	Partial estimates	
Phonics	Final	Final	
KS1	Final	Final	
KS2	Provisional	Provisional	

Version 4: November (date TBC)	School / Hackney data	National data
EYFSP	Final	Final
Phonics	Final	Final
KS1	Final	Final
KS2	Provisional	Provisional

Version 5: by end of term	School / Hackney data	National data
EYFSP	Final	Final
Phonics	Final	Final
KS1	Final	Final
KS2	Final	Final

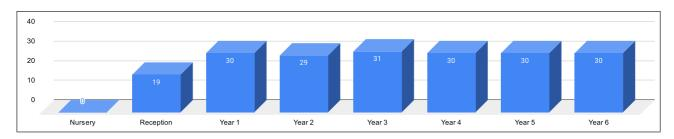
National "Estimates" are sourced from local authority collection software. "Provisional" and "Final" data is published by the DfE.

If you have any questions on this data, please contact Ben.Brennan@hackney.gov.uk

## 2022 Census Summary

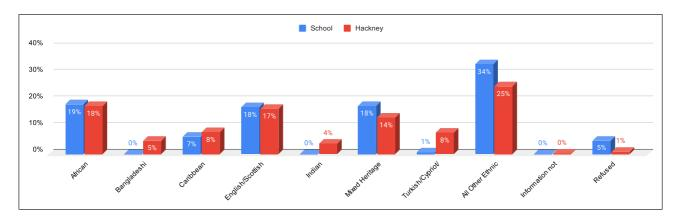
## Our Lady and St Joseph Catholic Primary School

Year group	Nursery	Reception	Year 1	Year 2	Year 3	Year 4	Year 5	Year 6	Total
School	0	19	30	29	31	30	30	30	199



Ethnicity	African	Bangladeshi	Caribbean	English/Scottish/ Welsh	Indian	Mixed Heritage	Turkish/Cypriot/Ku rdish	All Other Ethnic Groups	Information not yet obtained	Refused
School	37		13	35		36	1	67		10
Hackney	3423	921	1549	3230	719	2595	1513	4823	30	168

Ethnicity	African	Bangladeshi	Caribbean	English/Scottish/ Welsh	Indian	Mixed Heritage	Turkish/Cypriot/Ku rdish	All Other Ethnic Groups	Information not yet obtained	Refused
School	19%	0%	7%	18%	0%	18%	1%	34%	0%	5%
Hackney	18%	5%	8%	17%	4%	14%	8%	25%	0%	1%



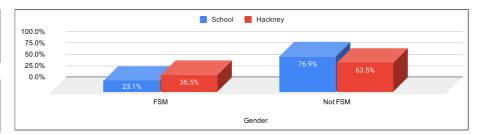
Gender	Male	Female		
School	98	101		
Hackney	9554	9417		

Gender	Male	Female
School	49.2%	50.8%
Hackney	50.4%	49.6%

100.0% 75.0%							
50.0% 25.0% 0.0%	49.2%	50.4%			50.8%	49.6%	
A	Male			Female			
				Gender			

FSM	FSM	Not FSM		
School	46	153		
Hackney	6923	12048		

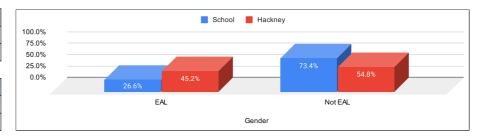
FSM	FSM	Not FSM
School	23.1%	76.9%
Hackney	36.5%	63.5%



\_\_\_\_\_

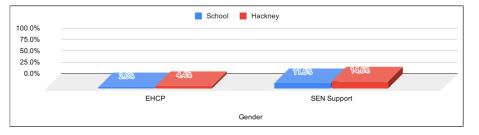
EAL	EAL	Not EAL	
School	53	146	
Hackney	8573	10398	

EAL	EAL	Not EAL
School	26.6%	73.4%
Hackney	45.2%	54.8%



SEND	EHCP	SEN Support
School	4	23
Hackney	831	2776

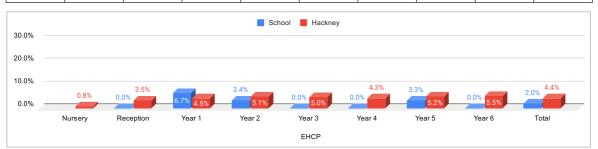
SEND	EHCP	SEN Support	
School	2.0%	11.6%	
Hackney	4.4%	14.6%	



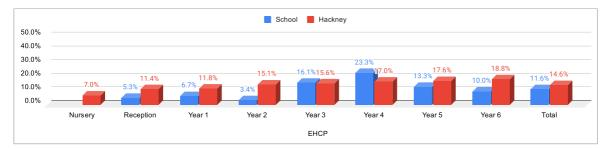
### **SEND Summary**

Year group	Nursery	Reception	Year 1	Year 2	Year 3	Year 4	Year 5	Year 6	Total
Pupils	0	19	30	29	31	30	30	30	199
EHCP			2	1			1		4
SEN Support		1	2	1	5	7	4	3	23

EHCP	Nursery	Reception	Year 1	Year 2	Year 3	Year 4	Year 5	Year 6	Total
School	#DIV/0!	0.0%	6.7%	3.4%	0.0%	0.0%	3.3%	0.0%	2.0%
Hackney	0.8%	3.5%	4.5%	5.1%	5.0%	4.3%	5.2%	5.5%	4.4%

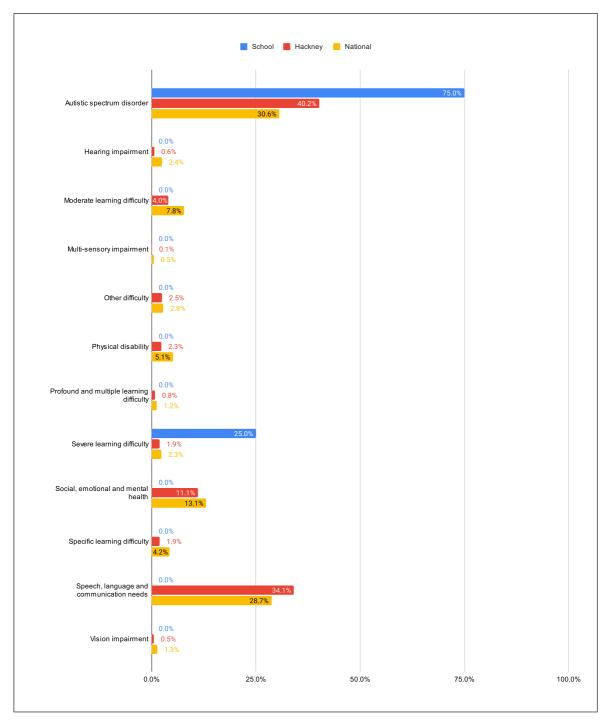


SEN Support	Nursery	Reception	Year 1	Year 2	Year 3	Year 4	Year 5	Year 6	Total
School	#DIV/0!	5.3%	6.7%	3.4%	16.1%	23.3%	13.3%	10.0%	11.6%
Hackney	7.0%	11.4%	11.8%	15.1%	15.6%	17.0%	17.6%	18.8%	14.6%

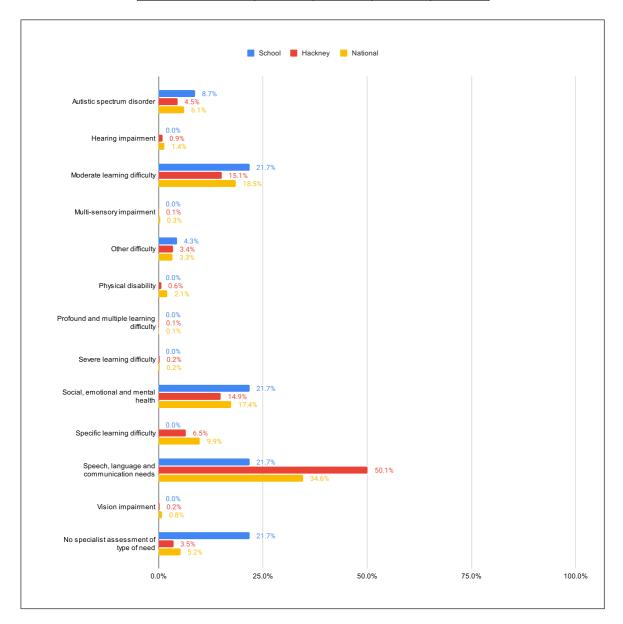


27/09/2022 3

EHCP	School	School	Hackney	National
Autistic spectrum disorder	3	75.0%	40.2%	30.6%
Hearing impairment		0.0%	0.6%	2.4%
Moderate learning difficulty		0.0%	4.0%	7.8%
Multi-sensory impairment		0.0%	0.1%	0.5%
Other difficulty		0.0%	2.5%	2.8%
Physical disability		0.0%	2.3%	5.1%
Profound and multiple learning difficulty		0.0%	0.8%	1.2%
Severe learning difficulty	1	25.0%	1.9%	2.3%
Social, emotional and mental health		0.0%	11.1%	13.1%
Specific learning difficulty		0.0%	1.9%	4.2%
Speech, language and communication nee		0.0%	34.1%	28.7%
Vision impairment		0.0%	0.5%	1.3%



SEN Support	School	School	Hackney	National
Autistic spectrum disorder	2	8.7%	4.5%	6.1%
Hearing impairment		0.0%	0.9%	1.4%
Moderate learning difficulty	5	21.7%	15.1%	18.5%
Multi-sensory impairment		0.0%	0.1%	0.3%
Other difficulty	1	4.3%	3.4%	3.3%
Physical disability		0.0%	0.6%	2.1%
Profound and multiple learning difficulty		0.0%	0.1%	0.1%
Severe learning difficulty		0.0%	0.2%	0.2%
Social, emotional and mental health	5	21.7%	14.9%	17.4%
Specific learning difficulty		0.0%	6.5%	9.9%
Speech, language and communication nee	5	21.7%	50.1%	34.6%
Vision impairment		0.0%	0.2%	0.8%
No specialist assessment of type of need	5	21.7%	3.5%	5.2%



27/09/2022 5

6

### **EYFSP Summary**

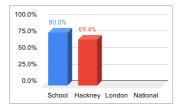
2022

Pupils	GLD %	APS
20	80.0%	32.9

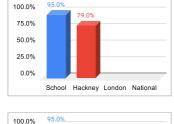
#### Our Lady and St Joseph Catholic Primary School

**Note:** due to significant changes to the EYFSP framework in 2022, comparisons to previous years' are not included. All figures for 'Hackney' are 'schools only', so do not include PVI settings

Achieved all 17 goals	2022
School	80.0%
Hackney	69.4%
London	
National	
Hackney Quartile	Quartile 1

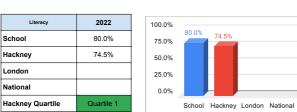


Communication and language	2022		
School	95.0%		
Hackney	79.0%		
London			
National			
Hackney Quartile	Quartile 1		



School Hackney London National

Personal, social and emotional development	2022	
School	95.0%	
Hackney	83.1%	
London		
National		
Hackney Quartile	Quartile 1	



75.0% 50.0% 25.0% 0.0%

Goal	School	Hackney	Difference
Listening, Attention and Understanding	1.95	1.82	0.13
Speaking	1.95	1.82	0.13
Self-Regulation	1.95	1.85	0.10
Managing Self	1.95	1.86	0.09
Building Relationships	1.95	1.88	0.07
Gross Motor Skills	2.00	1.90	0.10
Fine Motor Skills	2.00	1.87	0.13
Gross Motor Skills	1.95	1.81	0.14
Word Reading	1.85	1.79	0.06
Writing	1.80	1.76	0.04
Number	1.90	1.82	0.08
Numerical Patterns	1.90	1.81	0.09
Past and Present	1.95	1.81	0.14
People, Culture and Communities	1.95	1.82	0.13
The Natural World	1.95	1.84	0.11
Creating with Materials	1.95	1.87	0.08
Being Imaginative and Expressive	1.95	1.87	0.08

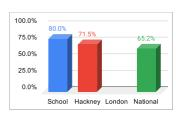
GLD %	2022	
School	80.0%	
Hackney	71.5%	
London		
National	65.2%	
Hackney Quartile	Quartile 1	

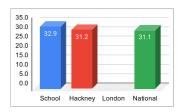
APS accross 17 goals	2022	
School	32.9	
Hackney	31.2	
London		
National	31.1	
Hackney Quartile	Quartile 1	

Physical development	2022
School	100.0%
Hackney	85.5%
London	
National	
Hackney Quartile	Quartile 1

Prime areas	2022
School	95.0%
Hackney	76.0%
London	
National	
Hackney Quartile	Quartile 1

Mathematics	2022
School	90.0%
Hackney	79.2%
London	
National	
Hackney Quartile	Quartile 1

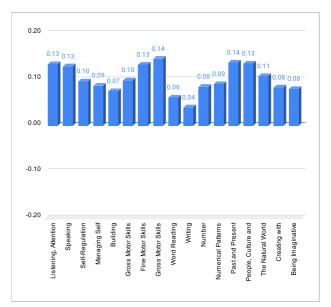


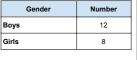


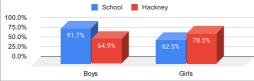
	100.0%	85.5%
	75.0%	
	50.0%	
	25.0%	
	0.0%	
		School Hackney London National

2022	100.0%	95.0%
95.0%	75.0%	76.0%
76.0%	50.0%	
	25.0%	
	0.0%	
Quartile 1		School Hackney London National

100.0%	90:0%
75.0%	79.2%
50.0%	
25.0%	
0.0%	
	School Hackney London National







GLD	Boys	Girls
School	91.7%	62.5%
Hackney	64.9%	78.5%

EAL	Number
Not EAL	14
EAL	4
Unknown	2



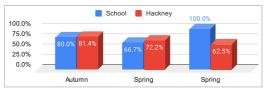
GLD	Not EAL	EAL
School	85.7%	75.0%
Hackney	75.5%	69.4%

FSM	Number
Not FSM	17
FSM	1
Unknown	2



GLD	Not FSM	FSM
School	82.4%	100.0%
Hackney	75.4%	66.8%

Term of birth	Number
Autumn	5
Spring	9
Summer	6



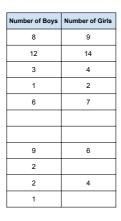
GLD	Autumn	Spring	Spring
School	80.0%	66.7%	100.0%
Hackney	81.4%	72.2%	62.5%

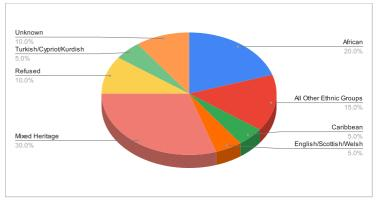
SEND	Number
Not SEND	17
SEN Support	1
ЕНСР	
Unknown	2



GLD	Not SEND	SEN Support	EHCP
School	88.2%	0.0%	#DIV/0!
Hackney	81.4%	31.7%	3.7%

Ethnicity	Total
African	4
All Other Ethnic Groups	3
Bangladeshi	
Caribbean	1
English/Scottish/Welsh	1
Indian	
Information not yet obtained	
Mixed Heritage	6
Refused	2
Turkish/Cypriot/Kurdish	1
Unknown	2





GLD
African
All Other Ethnic Groups
Bangladeshi
Caribbean
English/Scottish/Welsh
Indian
Information not yet obtained
Mixed Heritage
Refused
Turkish/Cypriot/Kurdish
Unknown

	School	
All	Boys	Girls
50.0%	37.5%	66.7%
100.0%	66.7%	85.7%
#DIV/0!	100.0%	75.0%
100.0%	100.0%	100.0%
100.0%	66.7%	85.7%
#DIV/0!	#DIV/0!	#DIV/0!
#DIV/0!	#DIV/0!	#DIV/0!
83.3%	77.8%	83.3%
100.0%	50.0%	#DIV/0!
100.0%	0.0%	100.0%
50.0%	0.0%	#DIV/0!

GLD	
African	
All Other Ethnic Groups	
Bangladeshi	
Caribbean	
English/Scottish/Welsh	
Indian	
Information not yet obtained	
Mixed Heritage	
Refused	
Turkish/Cypriot/Kurdish	
Unknown	

	Hackney	
All	Boys	Girls
68.2%	53.7%	81.3%
74.0%	71.0%	76.8%
77.5%	70.9%	83.9%
61.6%	51.9%	69.9%
80.0%	75.9%	84.5%
80.7%	80.0%	81.4%
100.0%	100.0%	100.0%
76.8%	69.5%	82.7%
81.0%	66.7%	91.7%
58.3%	46.3%	69.3%
22.4%	12.5%	24.0%

27/09/2022 7

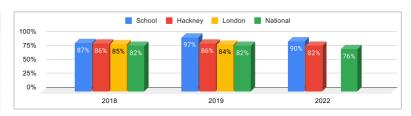
Year 1 Phonics

2022	Year 1 Pupils	% Achieved the threshold	
	30	90.0%	

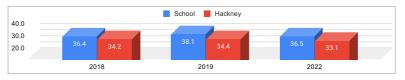
Absent	Dissaplied	% Not assessed Didn't achieve the threshold		% Assessed but didn't achieve the threshold	
		0.0%	3	10.0%	

Our Lady and St Joseph Catholic Primary School

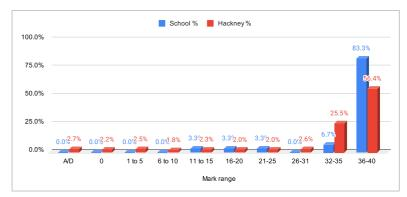
% Achieved the threshold	2018	2019	2022	
School	87%	97%	90%	
Hackney	86%	86%	82%	
London	85%	84%		
National	82%	82%	76%	
Hackney Quartile	Quartile 2	Quartile 1	Quartile 1	



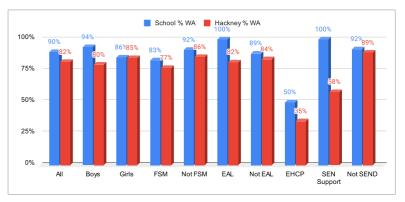
Average point score	2018	2019	<b>2022</b> 36.5 33.1	
School	36.4	38.1		
Hackney	34.2	34.4		
Hackney Quartile	Quartile 1	Quartile 1	Quartile 1	



Mark range	School	School %	Hackney %
A/D		0.0%	2.7%
0		0.0%	2.2%
1 to 5	0	0.0%	2.5%
6 to 10	0	0.0%	1.8%
11 to 15	1	3.3%	2.3%
16-20	1	3.3%	2.0%
21-25	1	3.3%	2.0%
26-31	0	0.0%	2.6%
32-35	2	6.7%	25.5%
36-40	25	83.3%	56.4%



Cohort	No. of pupils	School % WA	Hackney % WA
All	30	90%	82%
Boys	16	94%	80%
Girls	14	86%	85%
FSM	6	83%	77%
Not FSM	24	92%	86%
EAL	3	100%	82%
Not EAL	27	89%	84%
EHCP	2	50%	35%
SEN Support	2	100%	58%
Not SEND	26	92%	89%



Cohort	School No. of pupils	School % WA	Hackney % WA
African	5	100%	84%
All Other Ethnic Groups	12	83%	83%
Bangladeshi		#DIV/0!	79%
Caribbean	1	100%	76%
English/Scottish/Welsh	5	100%	87%

Cohort	School No. of pupils	School % WA	Hackney % WA	
Indian		#DIV/0!	89%	
Not yet obtained/ Unknown/ Refused	1	100%	60%	
Mixed Heritage 6		83%	85%	
Turkish/Cypriot/ Kurdish		#DIV/0!	79%	
Total	otal 30		82%	

Year 2 Phonics 2022

	Year 2 Pupils requiring assessment	% Achieved the threshold	Absent	Dissaplied	Didn't achieve the threshold	% Assessed but didn't achieve the threshold	% Not assessed
School	1	100.0%			0.0%	0.0%	0.0%
Hackney		48.0%			52.0%	43.9%	8.0%