
Sandwich Shop Math Game



Copyright @ PreKinders.com

Graphics by: http://www.teacherspayteachers.com/Store/Ms-Kara

Directions

The blog post for this activity can be found here: http://prekinders.com/sandwich-shop-math

To prepare this game, print and cut apart the menu cards. Purchase and cut craft foam sheets into the sandwich pieces, as follows:

Bread: tan or beige foam - cut into squares Ham: pink - cut into squares Lettuce: green - cut into squares Tomatoes: red - cut into circles

Cheese: orange - cut into squares

To play the game, have children choose a menu and count out the correct amount of each of the sandwich pieces to build their sandwich.

Copyright © 2013 Karen Cox / PreKinders.com

The product may not be distributed or displayed digitally for public view without written permission of the author. This product cannot be uploaded to school district websites (or any other website) or any online or electronic sharing services. No derivative works. If you change anything in this packet, you may not sell or upload the derivative work as your own.







2 bread



3 ham



I ham



l lettuce



2 lettuce



2 tomato



4 tomato



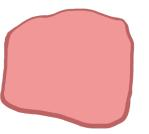
4 cheese



Sandwich Shop Menu



2 bread



5 ham



2 lettuce



3 tomato



4 cheese



2 bread



Iham



3 lettuce




5 tomato



Sandwich Shop Menu



2 bread



Iham



3 lettuce



4 tomato



2 cheese



2 bread



5 ham



4 lettuce



3 tomato

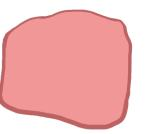


I cheese

Sandwich Shop Menu



2 bread



3 ham



4 lettuce



2 tomato



5 cheese



2 bread



4 ham



2 lettuce



I tomato



Sandwich Shop Menu



2 bread



6 ham



4 lettuce



I tomato



3 cheese



2 bread



3 ham



l lettuce



6 tomato



Sandwich Shop Menu



2 bread



3 ham



2 lettuce



5 tomato



6 cheese



2 bread



6 ham



3 lettuce



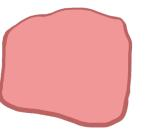
I tomato



Sandwich Shop Menu



2 bread



2 ham



6 lettuce




3 tomato



4 cheese



2 bread



Iham



2 lettuce



5 tomato

